# COVID-19 ORAL HEALTH RECOVERY AND TRANSFORMATION

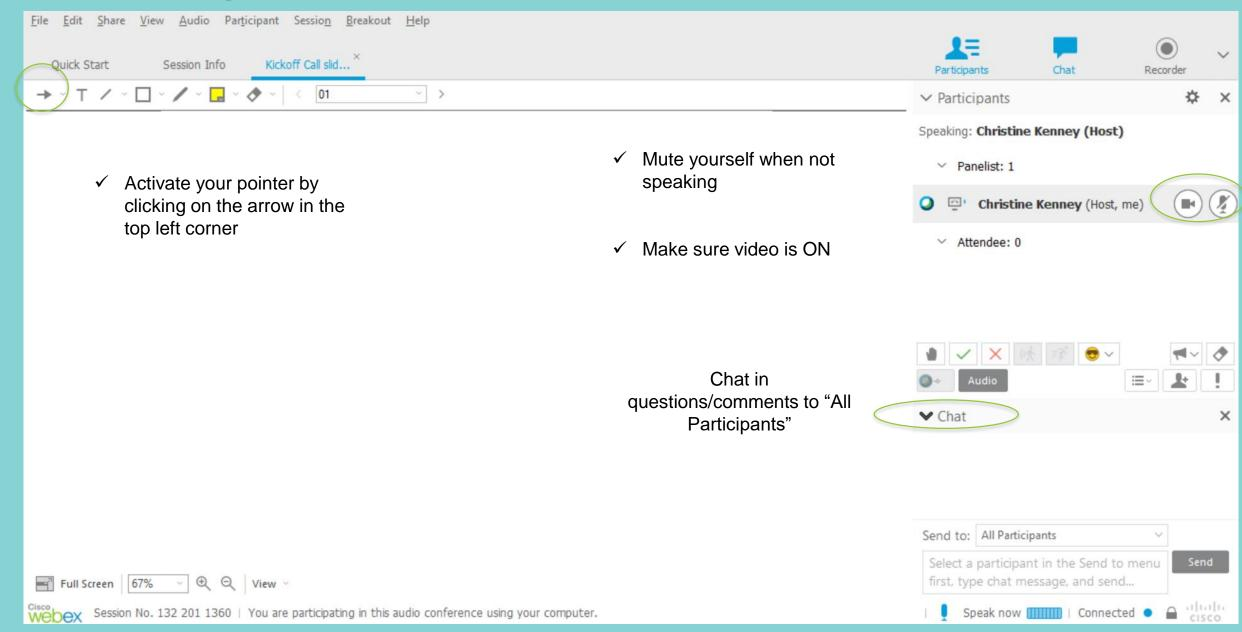
**COHRT Community Call** 

June 24<sup>th</sup>, 2020





#### **Interacting With Each Other**



## Today's Agenda

- Welcome
- Teledentistry: Modalities, Considerations, Scenarios
- Team Sharing
  - The Dimock Center
  - East Boston Neighborhood Health Center
- Discussion
- Next Steps

## **Learning Objectives**

Participants in this session will:

- 1. Understand various teledentistry modalities and considerations within the COVID-19 environment and beyond
- 2. Learn about clinical examples and care flows that illustrate the use of teledentistry within the dental practice
- 3. Discuss peer challenges and facilitators related to implementing teledentistry within the dental practice during COVID-19

#### **COHRT Community Teams**

- Boston Healthcare for the Homeless
- Caring Health Center
- Community Health Programs Berkshires
- Community Health Center of Franklin County
- East Boston Neighborhood Health Center
- Family Health Center of Worcester
- Greater New Bedford Community Health Center
- Harbor Health

- Harvard Street Health Center
- HealthFirst Family Care Center
- Hilltown Community Health Center
- Holyoke Health Center
- Lowell Community Health Center
- Lynn Community Health Center
- South End Community Health Center
- The Dimock Center
- Upham's Corner Health Center

### **The Bigger Picture**

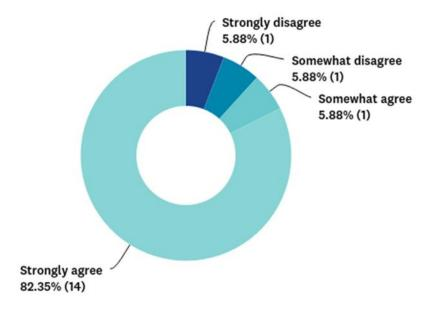
Domains	Focus
Domain 1 Telehealth	Developing/expanding telehealth strategies for providing oral health services, given current infection control and regulatory restrictions
Domain 2 Minimally Invasive Care	Safely providing oral health care with non-aerosol procedures
Domain 3 Improved Surgical Intervention	Operate dental practices under emerging infection control standards



15 Clinics have started seeing patients via telehealth

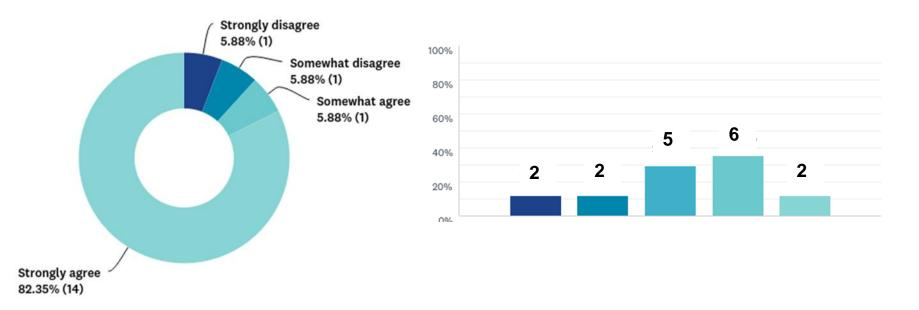
Zoom, Nextgen, Epic, Luma, OTTO, MouthWatch, Telephonic

Most believe screening and evaluating patients via telehealth has become more important than before COVID-19.



Most believe screening and evaluating patients via telehealth has become more important than before COVID-19.

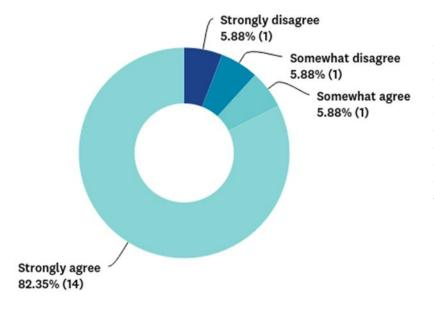
We have a range of confidence around using Teledentistry.

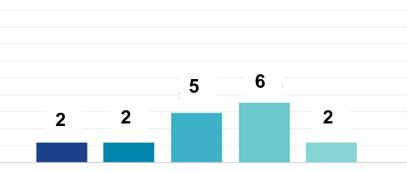


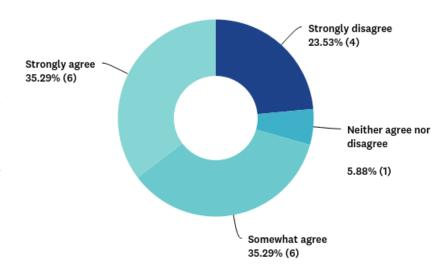
Most believe screening and evaluating patients via telehealth has become more important than before COVID-19.

We have a range of confidence around using Teledentistry.

We have different opinions about if teledentistry is a long-term solution to screening and evaluating patients' oral health.







#### **Disclosures**



Nathan Suter, DDS Chief Executive Officer Access Teledentistry

Consultant of DentaQuest Partnership for Oral Health Advancement



Sharity Ludwig, EDPH, MS
Director of Clinical Innovations
Advantage Dental

Consultant of DentaQuest Partnership for Oral Health Advancement



The DentaQuest Partnership for Oral Health Advancement is an ADA CERP Recognized Provider. This presentation has been planned and implemented in accordance with the standards of the ADA CERP.

Full disclosures available upon request

This webinar will be recorded.

#### **Defining Teledentistry and Modalities**

"Teledentistry refers to the use of telehealth systems and methodologies in dentistry. Telehealth refers to a broad variety of technologies and tactics to deliver virtual medical, health, and education services. Telehealth is not a specific service, but a collection of means to enhance care and education delivery."

**ADA Policy on Teledentistry** 

- Live Video (synchronous)
- Store-and-forward (asynchronous)
- Remote patient monitoring
- Mobile health (mHealth)

#### **Types of Teledentistry Visits**

- Patient to Dental Team Member (DTM)
- DTM to DTM
- Medical Provider to DTM
- Allied Health Provider to DTM
- DTM to Specialist

#### **Types of Teledentistry Applications**

- Limited Evaluation and Triage
- Examinations and Diagnosis
- Hygiene Assessments
- Satellite Clinic Coverage
- Patient Consultations
- Outreach Settings
- Specialist Consultations
- Medical-Dental Integration
- Care Coordination
- Translation

#### **Considerations with Teledentistry**























#### **Scenario 1 – Limited Evaluation and Triage**

**Description**: A 35-year-old female, existing patient was eating and noticed a piece of a dental filling had come out two days prior. The patient was experiencing lingering pain when drinking cold liquids and it has been keeping her up at night. You are in your office today but do not have availability until next week.

**Process**: She went to your website and filled out a **Teledentistry Consent and Questionnaire**. Your staff reviewed the digital form and asked the patient to send a photo of the problem area via your secure messaging platform. They scheduled the patient for a video conference via Zoom later that afternoon.

Methodology	Type of Visit	Originating Site / Presenter	Originating Site Coding	Distant Site	Distant Site Coding
Synchronous	Patient to Dentist	Patient's Home / Patient	Not applicable	Dentist's office	D9995, D0140



#### **Scenario 1 – Limited Evaluation and Triage**

**Description**: A 35-year-old female, existing patient was eating and noticed a piece of a dental filling had come out two days prior. The patient was experiencing lingering pain when drinking cold liquids and it has been keeping her up at night. You are in your office today but do not have availability until next week.

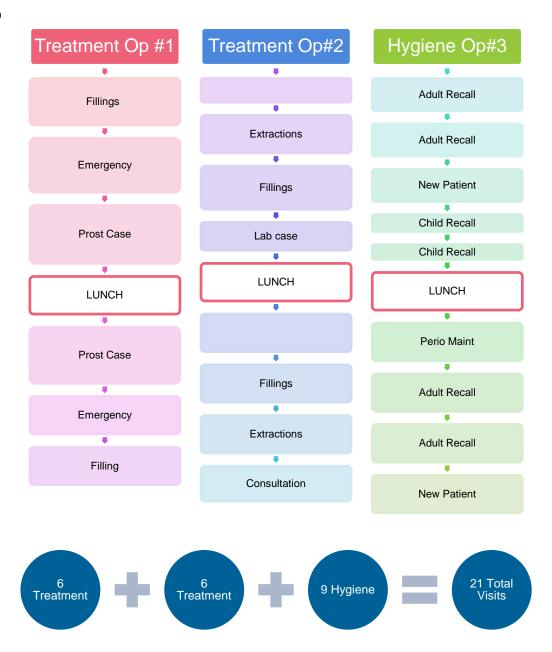
**Process**: She went to your website and filled out a **Teledentistry Consent and Questionnaire**. Your staff reviewed the digital form and asked the patient to send a photo of the problem area via your secure messaging platform. They scheduled the patient for a video conference via Zoom later that afternoon.

**Outcome**: The dentist reviewed the digital form and image. The tooth in question is a mandibular molar. Between patients, you created a referral and gave it to your treatment coordinator. You recommended that the patient go to the endodontist for root canal therapy and asked your staff to schedule a follow up for a crown following RCT.

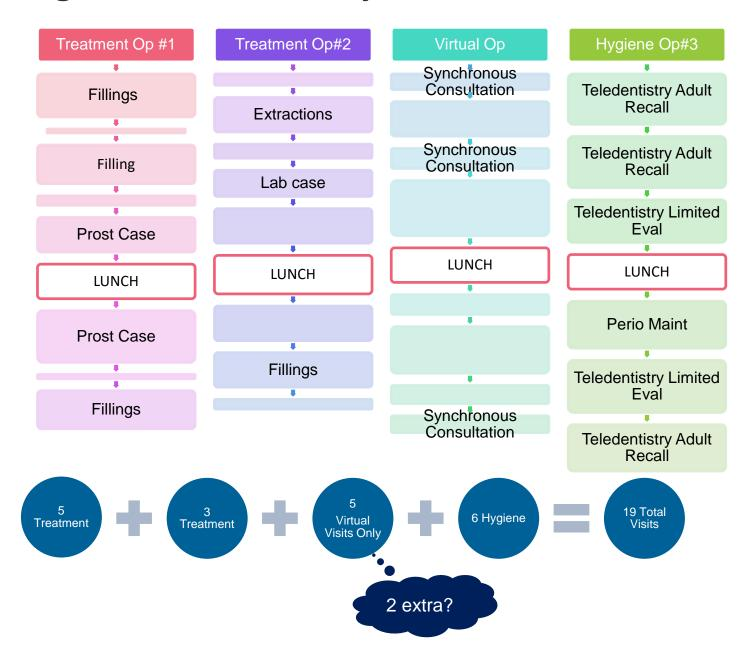
Methodology	Type of Visit	Originating Site / Presenter	Originating Site Coding	Distant Site	Distant Site Coding
Synchronous	Patient to Dentist	Patient's Home / Patient	Not applicable	Dentist's office	D9995, D0140



#### **Pre-C19 Scheduling**



#### **Post C-19 Scheduling with Teledentistry**



## TEAM SHARING



# DIMOCK CENTER



# EAST BOSTON NEIGHBORHOOD HEALTH CENTER





## DISCUSSION



## NEXT STEPS



## COHRT Community Hub DentaQuestPartnership.org/cohrtcommunity-hub

#### **FEATURED RESOURCES**







CDC

#### **DATA MEASUREMENT TOOL**

Look to better analyze your practice's data to better understand your disease management or interprofessional efforts, improve patient experience and better understand outcomes of your practice?

Check out our customizable data measurement tool.

Learn More



#### **COHRT EVENTS**

**2**4

Community Call #1 - Teledentistry

Learn More •

Faculty Office Hours - July
Learn More

Jul 16 Monthly Data Submission Due - June

Learn More

#### **July Faculty Office Hour: Teledentistry**

In the next 2 weeks, once you've had a chance to test strategies, this office hour will be an opportunity to:

- Informally discuss remaining questions
- Discuss useful resources/materials
- Learn and share new ideas with peers and faculty



#### **Don't Miss Out On CE's**

Take the webinar evaluation survey to receive CE credit!



A link for the evaluation will appear when you exit WebEx

### **Next Steps Summarized**

- 1. Explore COHRT Hub
- 2. RSVP for [optional] Faculty Office hours July 7<sup>th</sup>
- 3. Complete post-call evaluation for CE and feedback

